Recording of Transactions-II

Short Answer Type Questions

Q1. Briefly state how the cash book is both journal and a ledger?

Answer : Transactions are recorded directly from source documents in the Cash Book, so there is no need to record transactions in the Journal book. Further, on the basis of the cash transactions recorded in the Cash Book, cash and bank balances can be determined, and so there is no need to prepare cash account (which is a part of ledger) separately. Thus, the Cash Book serves the purpose of both Journal as well as ledger.

Q2. What is the purpose of contra entry?

Answer : Contra entry represents deposits or withdrawals of cash from bank or vice versa. The purpose of contra entry is to indicate the transactions that effect both cash and bank balances. This entry does not affect the financial positions of a business. A contra entry is recorded in both sides of a two column Cash Book and is denoted by 'C' in the ledger folio column.

Q3. What are special purpose books?

Answer : Business transactions are large in number and difficult to record; so, journal is subdivided for quick, efficient and accurate recording of the business transactions. Special purpose books like, sales book and purchases book are maintained for those transactions that are routine and repetitive in nature. Recording through these books is economical and enables division of work among accountants.

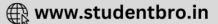
Q4. What is petty cash book? How it is prepared?

Answer : Petty Cash Book is used for recording payment of petty expenses, which are of smaller denominations like postage, stationery, conveyance, refreshment, etc. Person who maintains petty cash book is known as petty cashier and these small expenses are termed as petty expenses.

It is prepared by two methods:

1. Ordinary system: In this case, a fixed sum of money is paid to petty cashier for the payment





of petty expenses and after spending the whole amount, the account is submitted by the petty cashier to the main cashier.

2. Imprest system: In this case, a fixed sum of the money is given to the petty cashier in the beginning of a period and at the end of the period the amount spent by him is reimbursed, so that he has a fixed amount in the beginning of every new period.

Q5. Explain the meaning of posting of journal entries?

Answer : Posting is the process of transferring the business transactions from Journal to ledgers.

Every transaction is first recorded in the Journal and subsequently transferred to their respective accounts.

Q6. Define the purpose of maintaining subsidiary journal.

Answer : The process of accounting starts from identification of financial and non-financial events. Financial events are first recorded in a Journal. A small business has lesser number of transactions and thereby it may be possible to record these transactions through Journal entry. However, on the contrary, as the business grows, there will be voluminous number of transactions and the firm may experience difficulty, thereby it becomes tedious to record through Journal entry. Thus, in order to save time and effort, it is recommended to sub-divide Journal. Sub-division of Journal provides scope for division of work. This leads to the improvement of efficiency and effectiveness and infuses higher degree of accountability to the accountants for the specific subsidiary Journal assigned to them. The purposes of maintaining subsidiary Journal are given below.

1. It saves time and efforts in recording.

2. It enables division of work, leading to an enhancement of efficiency and effectiveness, as particular accountant takes care of particular books.

3. It also makes each accountant more responsible and accountable for the books assigned to them.

4. It records routine and repetitive transactions at one place, which leads to easy accessibility of information and hassle-free communication.

Basis of Difference	Return Inwards	Return Outwards
Meaning	Goods sold to the customers, are returne d by them.	Goods purchased are returned to the suppl iers.
Balance	It has debit balance.	It has credit balance.
Treatment	It is deducted from Sales in the Trading Account.	It is deducted from Purchases in the Tradi ng Account.
Issued	Credit note is prepared by the seller.	Debit note is prepared by the buyer.
Reduction	It reduces the payment from the Debtors.	It reduces the payment made to the Credit ors.
Term	It is also termed as Sales Returns.	It is also termed as Purchases Returns.

Q7. Write the difference between return inwards and return outwards. Answer :

Q8. What do you understand by ledger folio?

Answer : Ledger folio is a page number of an account in ledger that is written in the L.F. column of a journal format. In journal entry, ledger folio number is written corresponding to the name of the account in the L.F. column. It helps in easy locating of the account in the ledger book. It reduces the time in recording and rechecking.

CLICK HERE

🕀 www.studentbro.in

Q9. What is difference between trade discount and cash discount? Answer :

Basis of Difference	Trade Discount	Cash Discount
Meaning	It is allowed when goods are pur chase or sold.	It is allowed at the time of payment.
Recording in books	It is recorded in invoice/bill bu t not in the books.	It is recorded in the discount column o f the Cash Book's debit side, if allowe d, and credit side, if received.
Purpose	It is allowed to increase sale.	It is allowed for earlier payment.
Deduction	It is deducted from the price-list of the goods.	It is not deducted from the price-list of the goods.

Q10. Write the process of preparing ledger from a journal.

Answer :

The process of preparing ledger from Journal can be explained with the help of an example. Let us suppose that machinery is purchased from Mr. X, so, the journal entry will be: Machinery A/c Dr.

To Mr. X Account

In this example, Machinery Account is debited and Mr. X Account is credited. Let us understand the process of preparing ledger from the journal entry. Account which is debited in the entry:

Step 1: Indentify the account in ledger that is debited, i.e., 'Machinery Account'.

Step 2: Enter date in the debit side of the 'Machinery Account' in the 'Date' column.

Step 3: Enter the name of the account as 'Mr. X Account' (which is credited in the entry) in the 'Particulars' column in the debit side of the Machinery Account.

Step 4: Enter the page number of the journal, where the entry is recorded in the 'J.F.' (journal folio) column.

Step 5: Post the corresponding amount in the 'Amount' column, which is recorded against 'Machinery Account' in the journal entry.

Account which is credited in entry:

Step 1: Indentify the account in ledger that is credited, i.e., 'Mr. X Account'.

Step 2: Enter date in the credit side of 'Mr. X Account' in the 'Date' column.

Step 3: Enter the name of the account as 'Machinery Account' (which is debited in the entry) in the 'Particulars' column in the credit side of the 'Machinery Account'.

Step 4: Enter the page number of the journal where the entry is recorded in the 'J.F.' (journal folio) column.

Step 5: Post the corresponding amount in the 'Amount' column, which is recorded against 'Mr. X Account' in the journal entry.

Q11. What do you understand by Imprest amount in petty cash book?

Answer : Imprest amount is an amount of money given by the main cashier to the petty cashier in the beginning of a period. At the end of the period, the amount spent by the petty cashier gets reimbursed in such a manner, that he has the same amount of cash in hand in the beginning of next period. For example, if the main cashier gives an imprest amount of Rs 1,000 to the petty cashier on April 01, 2011 and at the end of the month the petty expenses amount to be Rs 850, which is spent by the petty cashier during the month. In this case, Rs 850 will be reimbursed, so, that on May 01, 2011, the petty cashier will have Rs 1,000 at his disposable to meet petty expenses for the next month.

Long Answer Type Questions

Q1. Explain the need for drawing up the special purpose books.

Answer : The needs for drawing up the special purpose book are given below.

1. Quick and efficient recording: It is a time consuming process to record all the transactions in

CLICK HERE

🕀 www.studentbro.in

a journal. If there are separate books, then recording of transactions can be done more efficiently and timely. So, the need of special purpose book arises.

2. Repetitive nature: In every business, some transactions are similar and repetitive in nature. It will be more convenient to record all similar transactions at one place. For example, all credit sales transactions are recorded in the Sales Book.

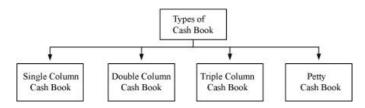
3. Economical: It is more economical as recording through the special purpose books saves time and also enhances the efficiency of accountants and clerks.

4. Easy posting: If similar transactions are recorded at one place, posting becomes easier.

5. Complete information at one place: All information related to purchases, sales, cash receipts, payments, etc. are easily and hassle-free available.

Q2. What is cash book? Explain the types of cash book.

Answer : Cash Book is a book of original entry. It records all transactions related to receipts and payments of cash and deposits in and withdrawals from a bank in a chronological order. In the debit side of the cash book, the cash receipts are recorded in the cash column while all deposits into bank account are recorded in the bank column. On the contrary, in the credit side of the cash book, all cash payments are recorded in the cash column, while all payments through cheques are recorded in the bank column. Usually, it is prepared on monthly basis. Cash book also serves the purpose of principle book (i.e. cash account and bank account).



1. Single Column Cash Book: A single column Cash Book contains one column of amount on both sides, i.e., one in the debit side and other in the credit side. In the single column Cash Book, only cash transactions are recorded. In the debit side of the Cash Book, all cash receipts are recorded, while in the credit side all cash payments are recorded.

2. Double Column Cash Book: A double column Cash Book contains two columns of amount, namely cash column and bank column on both sides. In the cash column of Cash Book, all cash receipts and payments are recorded, according to the rule of Real Accounts. All deposits either in cash or through cheques into the bank account of the business are debited in the bank column and all withdrawals of cash and payments through cheques are credited in the bank column.

Dr.									Cr.
Date	Particulars	L.F.	Cash Rs	Bank Rs	Date	Particulars	L.F.	Cash Rs	Bank Rs
	Cash	(C)		-		Bank	(C)	-	

Cash Book

3. Triple Ccolumn Cash Book: In a triple column Cash Book, there are three columns of amount namely, cash, bank and discount. Discount allowed and discount received are recorded in the discount column. While in the debit side, discount allowed is recorded along with the receipts, either in cash or through cheque; whereas, in the credit side, discount received is recorded, along with the payments made either in cash or by issuing cheques.

4. Petty Cash Book: This book is used for recording payment of petty expenses, which are of smaller denominations like, postage, stationery, conveyance, refreshment, etc. is known as Petty Cash Book.

Q3. What is contra entry? How can you deal this entry while preparing double column cash book?

CLICK HERE

Get More Learning Materials Here :

🕀 www.studentbro.in

Answer : The transaction that is entered in either sides of the double column or three column cash book, affecting both cash and the bank balances concomitantly is called contra entry. These entries result in increase in cash balances and decrease in bank balances or vice versa. In other words, a debit of bank account leads to a credit of cash account and a credit of bank account leads to a debit of cash account. For example, Rs 200 cash deposited into bank. This transaction increases the bank amount on one hand; whereas, on the other hand reduces the cash balance. In this entry, in the debit side of the cash book, 'Cash' will be recorded with a balance of Rs 200 in the bank column and in the credit side of the cash book, 'Bank' will be recorded with a balance together. The contra entries are denoted by 'C'. Some transactions that lead to contra entry are given below.

- 1. Opening a bank account
- 2. Depositing cash into bank
- 3. Withdrawal from bank

These transactions are recorded in a double column Cash Book as done below.

Cash	Book
------	------

Date	Particulars	L.F.	Cash Rs	Bank Rs	Date	Particulars	L.F.	Cash Rs	Bank Rs
	Cash	(C)		-		Bank	(C)	-	

Q4. What is petty cash book? Write the advantages of petty cash book? Answer :

Petty Cash Book is used for recording payments of small expenses, which are of smaller denominations such as postage, stationery, conveyance, refreshment, etc. Person who maintains Petty Cash Book is known as petty cashier and these small expenses are termed as petty expenses.

It is prepared by the below given two methods.

1. Ordinary system: Under this system, a certain sum of money is given to the petty cashier for the payment of petty expenses. After spending the whole amount, the accounts are submitted by the petty cashier to the main cashier.

2. Imprest system: Under this system, a fixed sum of money is given to the petty cashier in the beginning of a period to meet the petty expenses to be incurred in that period. At the end of the period, the amount spent by the petty cashier is reimbursed. So, the petty cashier has the same fixed amount of money in the beginning of the next period.

Dr.				Amou			Analysis	s of Paymer	its	Cr.
Amoun t Recei ved	Dat e	Particulars	Vouch er No.		Posta ge	Stationer y	Conveya nce	Telephone and Telegram	Miscellane ous	Remar ks

Petty Cash Book

The Performa of Petty Cash Book is given below.

Advantages of Petty Cash Book:

Simple method: Recording of transactions in a petty cash book is easy. In an analytical Petty Cash Book, there exists separate heads for different petty expenses, which makes recording much easier. Recording in a Petty Cash Book does not require formal knowledge of accounting principles and techniques.

CLICK HERE

>>

🕀 www.studentbro.in

Time saving: Recording in Petty Cash Book saves time and efforts of the chief cashier.

Efficient control: At the end of a period,Petty Cash Book is audited by the main cashier, so frauds and errors are less probable.

Convenient handling: Recording in Petty Cash Book is convenient, as entries are to be recorded under separate heads, which makes posting easier and quicker.

Q5. Describe the advantages of sub-dividing the Journal.

Answer : The advantages of sub division of Journal are given below.

 Division of work: The lack of sub-division of Journal may lead to chaos and confusions, if large numbers of transactions are to be recorded through Journal entry by more than one accountant. There will be more inflexibility and lack of accountability among the accountants. Sub-division of Journal into Subsidiary Books facilitates division of work. Sub-division enables different accountants to work on different books. This will not only avoid confusions but also enhance the sense of accountability among the accountants.

2. Time saving: The art of recording through subsidiary book is time efficient and more effective as compared to recording through Journal entries.

3. Prompt information: The transactions of similar nature are recorded in a particular Subsidiary Book. This acts as a ready source to access information quicker than through Journal entry.

4. Creates Accountability: Sub-division of Journal entrusts accountants with higher degree of responsibility and accountability for maintaining subsidiary book that are assigned to them.

5. Easy checking: In case discrepancies or errors arise, they can be easily located and rectified, as lesser number of transactions is recorded in a Subsidiary Book than in a Journal.

6. Specialisation: The accountability, responsibility and division of work together enhance the specialisation of each accountant. This is because, routine and repetitive tasks are performed by each accountant.

Q6. What do you understand by balancing of account?

Answer: Accounts are prepared on weekly, fortnightly, monthly, quarterly or on daily basis. At the end of each period they are balanced. The balancing of the accounts is done in the manner given below.

1. The totals of the debit and credit of an account is calculated, to ascertain which one of them is higher.

2. The higher figure among debit and credit side is written in the grand total cell on both sides of the account, i.e., in debit and in credit side.

The next step is to ascertain the difference between the debit total and the credit total. This difference is called 'Closing Balance' or 'Balance carried down', and is denoted by 'Balance c/d'.
The 'Balance c/d' will be shown either in the debit or credit side, whichever totals up into lower amount.

5. If 'Balance c/d' is written in the debit side, then the balance is called 'Credit balance'. On the other hand, if 'Balance c/d' is written in the credit side, then the balance is called 'Debit Balance'.

6. On closing the account, 'Balance c/d' is brought forward to the subsequent period, and it is written as 'Balance b/d'.

Usually, the closing balances of real and personal accounts are forwarded to the next period by this manner. For nominal accounts, Steps 1 to 3 remain same and they are closed by transferring the closing balances either to Trading Account or to Profit and Loss Account.

CLICK HERE

🕀 www.studentbro.in

Numerical Questions

Q1. Enter the following transactions in a simple cash book for December 2005:

		Rs
01	Cash in hand	12,000
05	Cash received from Bhanu	4,000
07	Rent Paid	2,000
10	Purchased goods Murari for cash	6,000
15	Sold goods for cash	9,000
18	Purchase stationery	300
22	Cash paid to Rahul on account	2,000
28	Paid salary	1,000
30	Paid rent	500

Answer :

Cash Book

Dr.							Cr.
			Amount				Amount
Date	Particulars	L.F.	Rs	Date	Particulars	L.F.	Rs
2005				2005			
Dec.01	Balance b/d		12,000	Dec.07	Rent		2,000
Dec.05	Bhanu		4,000	Dec.10	Purchases		6,000
Dec.15	Sales		9,000	Dec.18	Stationery		300
				Dec.22	Rahul		2,000
				Dec.28	Salaries		1,000
				Dec.30	Rent		500
				Dec.31	Balance c/d		13,200
			25,000				25,000

Q2. Record the following transaction in simple cash book for November 2005:

		Rs
01	Cash in hand	12,500
04	Cash paid to Hari	600
07	Purchased goods	800
12	Cash received from Amit	1,960
16	Sold goods for cash	800
20	Paid to Manish	590
25	Paid cartage	100
31	Paid salary	1,000

Answer :

Cash Book

Cr.

Date	Particulars	L.F.	Amount Rs	Date	Particulars	L.F.	Amount R s
2005				2005			
Nov.01	Balance b/d		12,500	Nov.04	Hari		600
Nov.12	Amit		1,960	Nov.07	Purchases		800
Nov.16	Sales		800	Nov.20	Manish		590
				Nov.25	Cartage		100
				Nov.30*	Salaries		1,000
				Nov.30*	Balance c/d		12,170
			15,260				15,260

* Note: There is a misprint in the question as there is a transaction on November 31, which is not possible as there are only 30 days in the month of November.

Q3. Enter the following transaction in Simple cash book for December 2005:

		Rs
01	Cash in hand	7,750
06	Paid to Sonu	45
08	Purchased goods	600
15	Received cash from Parkash	960
20	Cash sales	500
25	Paid to S. Kumar	1,200
30	Paid rent	600

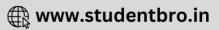
Answer:

Cash Book

Dr. Cr.											
Date	Particulars	L.F.	Amount Rs	Date	Particulars	L.F.	Amount Rs				
2005				2005							
Dec.01	Balance b/d		7,750	Dec.06	Sonu		45				
Dec.15	Prakash		960	Dec.08	Purchases		600				
Dec.20	Sales		500	Dec.25	S. Kumar		1,200				
				Dec.30	Rent		600				
				Dec.31	Balance c/d		6,765				
			9,210				9,210				

Q4. Record the following transactions in a bank column cash book for December 2005:

Dr.



		Rs
01	Started business with cash	80,000
04	Deposited in bank	50,000
10	Received cash from Rahul	1,000
15	Bought goods for cash	8,000
22	Bought goods by cheque	10,000
25	Paid to Shyam by cash	20,000
30	Drew from Bank for office use	2,000
31	Rent paid by cheque	1,000

Answer:

Cash Book

Dr.									Cr.
			Cash	Bank				Cash	Bank
Date	Particulars	L.F.	Rs	Rs	Date	Particulars	L.F.	Rs	Rs
2005					2005				
Dec.01	Capital		80,000		Dec.04	Bank	С	50,000	
Dec.04	Cash	С		50,000	Dec.15	Purchases		8,000	
Dec.10	Rahul		1,000		Dec.22	Purchases			10,000
Dec.30	Bank	С	2,000		Dec.25	Shyam		20,000	
					Dec.30	Cash	с		2,000
					Dec.31	Rent			1,000
					Dec.31	Balance c/d		5,000	37,000
			83,000	50,000				83,000	50,000

Q5. Prepare a double column cash book with the help of following information for December 2005 :

		Rs
01	Started business with cash	1,20,000
03	Cash paid into bank	50,000
05	Purchased goods from Sushmita	20,000
06	Sold goods to Dinker and received a cheque	20,000
10	Paid to Sushmita cash	20,000
14	Cheque received on December 06, 2005 deposited into bank	
18	Sold goods to Rani	12,000
20	Cartage paid in cash	500
22	Received cash from Rani	12,000
27	Commission received	5,000
30	Drew cash for personal use	2,000

Answer:

Get More Learning Materials Here :

CLICK HERE

Cash Book

Cr.

			Cash	Bank				Cash	Bank
Date	Particulars	L.F.	Rs	Rs	Date	Particulars	L.F.	Rs	Rs
2005					2005				
Dec.01	Capital		1,20,000		Dec.03	Bank	С	50,000	
Dec.03	Cash	С		50,000	Dec.10	Sushmita		20,000	
Dec.06	Dinker		20,000		Dec.14	Bank	С	20,000	
Dec.14	Cash	С		20,000	Dec.20	Cartage		500	
Dec.22	Rani		12,000		Dec.30	Drawings	С	2,000	
Dec.27	Commission		5,000		Dec.31	Balance c/d		64,500	70,000
			1,57,000	70,000				1,57,000	70,000

Q6. Enter the following transactions in double column cash book of M/s Ambica Traders for November 2005:

		Rs
01	Commenced business with cash	50,000
03	Opened bank account with ICICI	30,000
05	Purchased goods for cash	10,000
10	Purchased office machine for cash	5,000
15	Sales goods on credit from Rohan and received cheque	7,000
18	Cash sales	8,000
20	Rohan's cheque deposited into bank	
22	Paid cartage by cheque	500
25	Cash withdrawn for personal use	2,000
30	Paid rent by cheque	1,000

Answer:

Books of M/s. Ambika Traders

Cash Book

Dr.									Cr
			Cash	Bank				Cash	Bank
Date	Particulars	L.F.	Rs	Rs	Date	Particulars	L.F.	Rs	Rs
2005					2005				
Nov.01	Capital		50,000		Nov.03	Bank	С	30,000	
Nov.03	Cash	С		30,000	Nov.05	Purchases		10,000	
Nov.15	Rohan		7,000		Nov.10	Office Machine		5,000	
Nov.18	Sales		8,000		Nov.20	Bank	С	7,000	
Nov.20	Cash	С		7,000	Nov.22	Cartage			500
					Nov.25	Drawings		2,000	
					Nov.30	Rent			1,000
					Nov.30	Balance c/d		11,000	35,500
			65,000	37,000				65,000	37,000

Q7. Prepare double column cash book from the following information for September 2005:

Dr.

Get More Learning Materials Here : 📕

🕀 www.studentbro.in

		Rs
01	Cash in hand	7,500
	Bank overdraft	3,500
03	Paid wages	200
05	Cash sales	7,000
10	Cash deposited into bank	4,000
15	Goods purchased and paid by cheque	2,000
20	Paid rent	500
25	Drew from bank for personal use	400
30	Salary paid	1,000

Answer:

Cash Book

Dr.									Cr
		L.F	Cash	Bank			L.F	Cash	Bank
Date	Particulars	•	Rs	Rs	Date	Particulars		Rs	Rs
2005					2005.				
Sep.01	Balance b/d		7,500		Sep.01	Balance b/d (Overdraft)			3,500
Sep.05	Sales		7,000		Sep.03	Wages		200	
Sep.10	Cash	С		4,000	Sep.10	Bank	С	4,000	
					Sep.15	Purchases			2,000
					Sep.20	Rent		500	
					Sep.25	Drawings			400
					Sep.30	Salaries		1,000	
Sep.30	Balance c/d (Over draft)			1,900	Sep.30	Balance c/d		8,800	
			14,50 0	5,900				14,50 0	5,900

Q8. Enter the following transaction in a double column cash book of M/s Mohit Traders for January 2005:

		Rs
01	Cash in hand	3,500
	Bank overdraft	2,300
03	Goods purchased for cash	1,200
05	Paid wages	200
10	Cash sales	8,000
15	Deposited into bank	6,000
22	Sold goods for cheque which was deposited into bank same day	2,000
25	Paid rent by cheque	1,200
28	Drew from bank for personal use	1,000
31	Bought goods by cheque	1,000

Answer:

Get More Learning Materials Here : 💻

Books of M/s. Mohit Traders Cash Book

Dr.									Cr.
			Cash	Bank				Cash	Bank
Date	Particulars	L.F.	Rs	Rs	Date	Particulars	L.F.	Rs	Rs
2005					2005				
Jan.01	Balance b/d		3,500		Jan.01	Balance b/d (overdraft)			2,300
Jan.10	Sales		8,000		Jan.03	Purchases		1,200	
Jan.15	Cash	С		6,000	Jan.05	Wages		200	
Jan.22	Sales			2,000	Jan.15	Bank	С	6,000	
					Jan.25	Rent			1,200
					Jan.28	Drawings			1,000
					Jan.31	Purchases			1,000
					Jan.31	Balance c/d		4,100	2,500
			11,50 0	8,000				11,500	8,000

Q9. Prepare double column cash book from the following transactions for the year December 2005:

01	Cash in hand	17,500
	Cash at bank	5,000
03	Purchased goods for cash	3,000
05	Received cheque from Jasmeet	10,000
08	Sold goods for cash	7,000
10	Jasmeet's cheque deposited into bank	
12	Purchased goods and paid by cheque	20,000
15	Paid establishment expenses through bank	1,000
18	Cash sales	7,000
20	Deposited into bank	10,000
24	Paid trade expenses	500
27	Received commission by cheque	6,000
29	Paid Rent	2,000
30	Withdrew cash for personal use	1,200
31	Salary paid	6,000

Answer :

Cash Book

Dr.									Cr.
			Cash	Bank				Cash	Bank
Date	Particulars	L.F.	Rs	Rs	Date	Particulars	L.F.	Rs	Rs
2005					2005				
Dec.01	Balance b/d		17,500	5,000	Dec.03	Purchases		3,000	
Dec.05	Jasmeet		10,000		Dec.10		С	10,000	
Dec.08	Sales		7,000		Dec.12	Purchases			20,000
Dec. 10	Cash	с		10,000	Dec.15	Establishment Expe nses			1,000
Dec.18	Sales		7,000		Dec.20	Bank	С	10,000	
Dec.20	Cash	С		10,000	Dec.24	Trade Expenses		500	
Dec.27	Commission			6,000	Dec.29	-		2,000	
					Dec.30			1,200	
					Dec.31	Salaries		6,000	
					Dec.31	Balance c/d		8,800	10,000
			41,500	31,000				41,500	31,000
		•			2	•		<u> </u>	

Q10. M/s Ruchi trader started their cash book with the following balances on Dec. 01 2005 : cash in hand Rs 1,354 and balance in bank current account Rs 7,560. He had the following transaction in the month of December, 2005:

		Rs
03	Cash sales	2,300
05	Purchased goods, paid by cheque	6,000
08	Cash sales	10,000
12	Paid trade expenses	700
15	Sales goods, received cheque (deposited same day)	20,000
18	Purchased motor car paid by cheque	15,000
20	Cheque received from Manisha (deposited same day)	10,000
22	Cash Sales	7,000
25	Manisha's cheque returned dishonoured	
28	Paid Rent	2,000
29	Paid telephone expenses by cheque	500
31	Cash withdrawn for personal use	2,000

Prepare bank column cash book

Answer:

Books of M/s. Ruchi Trader Cash Book

			Cash	Bank			<u> </u>	Cash	Bank
Date	Particulars	L.F.	Rs	Rs	Date	Particulars	L.F.	Rs	Rs
2005					2005				
Dec.01	Balance b/d		1,354	7,560	Dec.05	Purchases			6,000
Dec.03	Sales		2,300		Dec.12	Trade Expenses		700	
Dec.08	Sales		10,000		Dec.18	Motor Car			15,000
Dec.15	Sales			20,000	Dec.25	Manisha (Dishonour)			10,000
Dec.20	Manisha			10,000	Dec.28	Rent		2,000	
Dec.22	Sales		7,000		Dec.29	Telephone Expenses			500
					Dec.31	Drawings		2,000	
					Dec.31	Balance c/d		15,954	6,060
			20,654	37,560				20,654	37,560



